

# High-Performance OEM Motion Control Solutions

Better Throughput | Higher Accuracy | Faster Development | Greater Flexibility









### ACS MOTION CONTROL

Since 1985, original equipment manufacturers in semiconductor, electronics assembly, laser processing, flat panel display, biomedical, and other high-tech industries have trusted ACS Motion Control to improve machine performance, enhance design flexibility, accelerate application development, and minimize time to market.

With headquarters in Israel, subsidiaries in the United States, Germany, and China, and a global network of distributors and partners, our organization is structured to meet the needs of OEMs operating globally. Since 2017, we are a proud member of The Physik Instrumente (PI) Group.

We are always ready to rise to the challenge to deliver smart, best-performing motion control solutions for the most demanding applications, developed and supported in partnership with you and in-line with your needs.



# Standard Products, Tailored Solutions

ACS and its partners tailor motion control solutions with standard products to meet your unique requirements.

- Motion controllers
- Motion controllers with integrated drives
- Motor drives
- Drive interfaces
- Laser interfaces
- Auxiliary products

### Competencies to Address Challenging Applications

Our unique mix of competencies enables you to solve the toughest motion control challenges of today and tomorrow.

- Advanced servo control algorithms and motor drive technology
- Sophisticated motion profile generation algorithms
- Motion-to-process event synchronization
- EtherCAT-based control systems
- Extensive application development tools and libraries
- Expert application and support engineering

# **The Industries** We Serve & Advance



### Semiconductor

Using our advanced development tools and capabilities, semiconductor OEMs and machine builders can better manage highly complex motion control applications, all while addressing the industry's high throughput, accuracy and resolution requirements.



### Flat Panel Display

The latest generation of display panels rely on our advanced motion controllers and drives to achieve high levels of accuracy and throughput.



### Electronics

Our motion controllers and drives address the needs of electronics manufacturing applications, including surface mount technology (SMT) assembly equipment, automated optical inspection (AOI) equipment and dispensing and coating systems.

	-	
_ `	/ /	-
		_

### Laser Processing

Our motion and laser control products, advanced control algorithms and sophisticated laser control solutions differentiate us from other suppliers in the market. These technologies enable laser systems to process workpieces with greater accuracy and speed.



### **Biomedical Systems**

Our compact control solutions are ideal for biomedical system designers that require flexibility, high throughput and a small footprint for ever-shrinking biomedical machines.



### **Industrial Printing**

Whether printing on large sheets or materials from roll to roll, our advanced multi-axis controllers, drives and high-speed motion-to-process synchronization capabilities improve machine throughput and accuracy in industrial printing applications.



### Additive Manufacturing

Our unique motion control capabilities can help additive manufacturing OEMs achieve higher printing resolution, better machine throughput and shorter time to market in 3D printing systems.



### Medical Imaging and Treatment

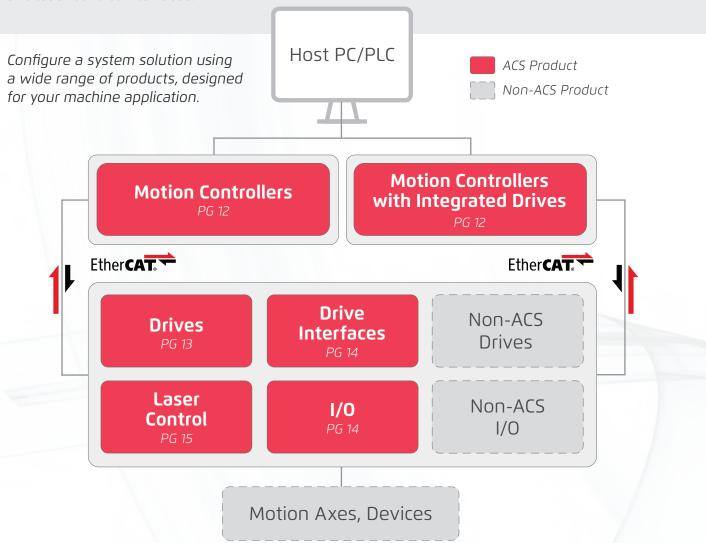
Our motion controllers and drives are ideal for medical imaging and treatment systems, which depend on advanced motion control products to position patients and radiation sources safely and reliably.

# **Our Product Families**



### The SPiiPlus Platform

Our flagship EtherCAT-based SPiiPlus motion control platform is designed to achieve the highest levels of motion performance while providing the flexibility and scalability required by sophisticated OEM applications. Featuring a wide range of powerful tools and advanced capabilities, the SPiiPlus ecosystem includes a robust offering of motion controllers, drives, interfaces, input/output modules, and laser control interfaces.





### The Economical Control Module (ECM) Series

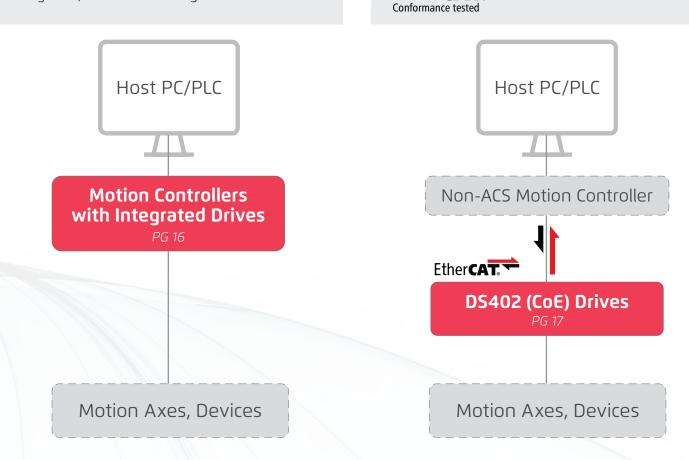
Our ECM Series of products feature all-inone motion control and motor drive solutions for cost-sensitive single or multi-axis OEM applications. Designed to streamline machine integration at a cost-effective price point, ECM series products leverage the same powerful development, tuning, programming and performance analysis software tools as our SPiiPlus series. ECM products are compact, highly integrated, industrialized single-box solutions.



### The Intelligent Drive Module (IDM) Series

Ether**CAT** 

The IDM Series of DS402 (CiA402) EtherCAT single-axis and multi-axis drives meets the needs of OEM machine builders using non-ACS EtherCAT controllers looking to increase motion accuracy and throughput. Its unique servo control algorithms and performance optimization tools are ideally suited for applications involving high-precision linear and rotary motion stages.



# **One Common Set** of Development Tools

### The SPiiPlus ADK Suite

All three product families are supported by our **SPiiPlus ADK Suite**, which integrates all the development tools, software libraries and product resources you need to design, deploy and maintain your motion control application over the course of a machine's lifespan.

This comprehensive package includes our **MMI Application Studio**, which provides powerful, easy-to-use tools for configuring, tuning, programming, and measuring motion performance.

MMI Application Studio tools include:

- **Frequency Response Function (FRF) Analyzer,** offering sophisticated frequency domain measurement, analysis and design capabilities necessary for maximizing servo stability and bandwidth.
- Smarter Autotuning, helpful to both the novice and expert, this flexible tool accelerates motor tuning procedures.
- **3D Scope** for visualizing motion and analyzing data in three dimensions, streamlining development in pick-andplace, 3D inspection, metrology and other applications.
- System Setup Tools for single-click EtherCAT network configuration.
- Adjuster Wizard for step-by-step axis configuration and tuning.



#### **SPiiPlus Simulator**

The SPiiPlus Simulator accelerates application development at the controller and host levels without having to connect to any hardware. Using a robust simulation of your machine and motion control system, you can more quickly develop and debug process recipes, emulate responses to inputs and fault conditions and much more.

- Significantly reduce development and programming effort.
- Develop and test host applications in C, C++, C#, .NET, Linux, LabView, and more.
- Develop and test controller applications in ACSPL+ or G-code.
- Simulate machine input and fault conditions for more robust error handling.

### Host Application Development Libraries

Reduce your time to market by taking advantage of our powerful host application libraries that work seamlessly with all controller models including the SPiiPlus Simulator. Available libraries include C/C++, COM, .NET, MATLAB, Linux, and low-level socket.

If you need to implement motion system measurement, design, and reporting functionality into your host application, leverage our **FRF Analyzer Library's** ready-made frequency response measurement and analysis capabilities to minimize software development effort.

#### ACSPL+ Real-Time Programming

All of our motion controllers support ACSPL+, a powerful yet easy-to-use high-level real-time programming language with over 20 years of improvements designed to reduce complexity of multi-axis motion and machine control application development.

- Easily synchronize motion with events to maximize machine throughput
- Create customized data structures and functions to implement unique machine functionality
- Collect, gather, and process large amounts of data at high update rates



# Servo Control & Drive Technology

### **Servo**Boost

The ServoBoost algorithm leverages powerful Servo Processor technology and modern control theory to outperform PID-based algorithms – a must-have for applications with demanding move and settle, standstill jitter, and constant velocity requirements.

### **Learning**Boost

This state-of-the-art control algorithm increases motion system accuracy and throughput by learning and pre-emptively compensating for system disturbances. Combine LearningBoost with other ACS Motion Control servo algorithms to maximize the performance of your motion system.

### **Nano**PWM

By combining the advantages of linear and PWM amplifiers, our proprietary NanoPWM technology provides sub-nanometer standstill jitter and nanometer-level positioning in applications that involve large format, high-precision motion systems.

### Smarter Gantry Control

Powered by unique, multi-axis servo processor technology, we offer advanced multi-input multioutput (MIMO) gantry control algorithms that simplify the configuration and tuning process of gantry stages, enhancing their accuracy, throughput and stability.

### Non-Linear Control

Use Non-Linear Control to outperform traditional linear PID and PIV control and address non-linear phenomena. It uses non-linear control laws to reduce move and settle times and improve overall motion system performance in high-accuracy positioning applications.

### Universal Servo Drive Technology

For systems that combine various motor technologies, our Universal Servo Drive Technology provides a common platform for controlling all motor and stage technologies in the machine. This capability offers you the flexibility to select the best mechanical solutions for your application.

### Servo Algorithm Customization

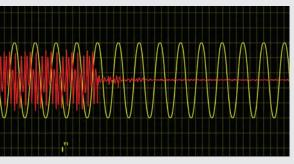
For exceptionally unique and demanding applications, contact your ACS representative to learn about leveraging our competency in servo control algorithms to enable your motion system to exceed its performance requirements.

# Motion Profile Generation



**Servo**Boost

Improve motion system performance with a unique servo algorithm



### **Learning**Boost

Increase throughput by pre-emptively compensating for system disturbances



### NanoPWM

Optimize motion system performance for nanometer resolution applications



**Motion**Boost Improve settling time and decrease vibration of your stage with advanced motion profiles

### **Motion**Boost

Semiconductor and flat panel display equipment must perform static measurements at thousands of points across the wafer or panel. In these applications, every millisecond counts. MotionBoost generates advanced motion profiles that minimize the energy injected into the stage, reducing vibration and settling time.

### Segmented Motion

Many laser processing and additive manufacturing applications require coordinated motion along a multi-axis path. Segmented Motion provides this functionality in systems with up to six axes and includes sophisticated look-ahead velocity adjustment, corner rounding, and synchronization of digital outputs to motion segments.

### **Smooth**Path

SmoothPath increases throughput and reduces jerk and other disturbances caused by complex CAD/CAM-generated poly-line motion paths in laser processing and additive manufacturing applications. It also improves constant velocity control, all while synchronizing process tasks to motion.

### **Smooth**PTP

SmoothPTP leverages 4th order motion profiles with jerk and snap feedforward to enhance performance in applications with non-collocated motion systems such as precision ballscrew and dual motor gantry stages with a single encoder.

Visit us online to learn more.

# **Motion Process Synchronization**

### High-Speed Position Event Generation



High-resolution inspection, metrology, patterning, and printing applications rely on the motion control system to accurately trigger devices including cameras, inspection heads, and lasers based on encoder position at high speed. ACS products provide this capability via Position Event Generation (PEG). Flexible operating modes include incremental fixed distance pulsing and array-based random distance pulsing. High-Speed Position Capture



Measurement applications like probing, semiconductor packaging and coordinate measurement machines (CMM) rely on motion control systems to capture axis positions at the precise moment a measurement is taken. ACS products provide registration mark position capture (MARK) functionality with sub-microsecond latency to enable the highest throughput.

#### Multi-Axis Position-Based Triggering



In laser processing, industrial digital printing and additive manufacturing applications, motion systems must activate and synchronize lasers and print heads with multi-axis motion. Systems with our Laser Control Interface provide pulsing or gating signals with sub-microsecond synchronization, enabling micron-level process accuracy even at high speeds.

# **Controller Application Development**

#### **G-Code Programming**



SPiiPlus motion controllers can perform high-end CNC functions through native G-Code programming. Developed to meet the needs of demanding laser processing applications, our G-Code programming support includes rich motion profile generation options.

#### **Duplicate Machine**



This built-in feature automates the controller configuration process in a production or field service setting. It consolidates the entire motion control system's configuration files and parameters into a single directory, and it also detects hardware inconsistencies.

#### PLC/PAC Integration



Using our comprehensive PLC/PAC resources, leverage powerful motion control capabilities by integrating an ACS controller into your EtherCAT, Ethernet/IP, or Modbus machine architecture.

# Machine Safety, Security & Uptime

### Diagnostics & Preventive Maintenance



To address the demands of Industry 4.0, many OEMs and machine builders are developing advanced machine monitoring capabilities to gain deeper insights into their machines. We provide these OEMs with the tools they need to build intelligent machines with greater diagnostic and preventive maintenance functions.

### **Application Protection**



Protect your application code and machine and motor settings with our built-in security features. Use password protection to define user access privileges for developers, engineers and field service technicians, temporarily disable controller protection for troubleshooting, re-enable protection without rebooting and more.

### **Drive Functional Safety**



PLe/SIL3-certified Safe Torque Off (STO) and Safe Stop 1 (SS1) functionalities are available in select ACS Motion Control drives — offering a simple, cost-effective way to implement machine safety. You can connect inputs to the safety PLC or directly to safety sensors, eliminating the need to disconnect power from the drive through expensive relays.

## Support & Service

#### **Customized OEM Training**



To help you take your machine's performance to the next level, we offer both remote and onsite training programs for OEMs and machine builders. Our goal is to help you bring new technologies to market quicker and deepen your understanding of motion controller platforms.

### Application Development Services



For machine builders with limited in-house development resources, we offer application development services that tap into our engineers' expertise in multi-axis motion control systems.

#### Third Party-to-ACS Controller Code Conversion



To reduce your cost, effort and risks associated with switching motion control platforms, our motion control experts offer controller conversion services. *Contact us to get started.* 

# SPiiPlus Platform: Hardware

Motion Con	trollers				controllers are available in PC xes and feature EtherCAT cyc				
Product	Max. Con Axes		lost PC/PLC/P ommunicatior		Max. EtherCAT Cycle Rate		Mounting		
SPiiPlusES	64 Eth Moo		therCAT CP/IP thernet/IP 1odbus S-232		5 kH7		Panel DIN Rail		
SPiiPlusEC	64	E M	CP/IP thernet/IP 1odbus S-232		Panel 5 kHz DIN Rail PCB		DIN Rail		
SPiiPlusSC-HP	128		CP/IP hared RAM		5 kHz		Embedded i	n PC	
SPiiPlusSC-LT	8	Т	CP/IP		1 kHz		Embedded i	n PC	
	Motion Controllers with Integrated Drives ACS' Control Modules combine a SPiiPlus EtherCAT master motion controller and up to eight integrated drives. Units feature a unique multi-processor architecture that leverages powerful servo control algorithms and universal servo drive technology.					ervo			
Product	Max. Controller Axes	Host PC/ PLC/PAC Communicatio	Max. EtherCAT on Cycle Rate	Drive Data		Encod	er Channels	Mounting	Functional Safety Options
MP4Unt	64	EtherCAT TCP/IP Ethernet/IP Modbus RS-232	5 kHz	Drive Axes: Up to Drive Supply Inp Bus Voltage*: 48 Max. Current Per	ut: 100-240 Vac or 96 Vdc	comb AqB: <sup>-</sup>	lute: 8	Rack	STO
MC4Unt	64	TCP/IP Ethernet/IP Modbus RS-232	5 kHz		ut: 85-400 Vac	AqB:	ination 8 lute: 4	Panel Rack	STO
SPiiPlus CMxa	64	TCP/IP Ethernet/IP Modbus RS-232	5 kHz	Drive Axes: 1, 2 c Drive Supply Inp Bus Voltage: Vin Max. Current Per	ut: 85-265 Vac x 1.414	AqB: 4	ination 4 lute: 3	Panel	STO, SS1
SPiiPlus CMhv	32	TCP/IP Ethernet/IP Modbus RS-232	2 kHz	Bus Voltage: Vin Max. Current Per	ut: 230 or 400-480 Vac	comb AqB: 4	lute: 2	Panel	STO
SPiiPlus CMnt	32	TCP/IP Ethernet/IP Modbus RS-232	2 kHz	Drive Axes: 1 or 2 Drive Supply Inp Bus Voltage: Vin Max. Current Per	ut: 85-230 Vac x 1.414	AqB: 4	ination 4 lute: 2	Panel	STO

All control modules support onboard real-time multi-threading programming (ACSPL+, G&M Code optional). Current values are in units of Amps peak of sine. 'Value of 16 assumes 4x NPM3U drive cards in the MP4U (4 channels per drive card). For 4x UDM3U drive cards, value is 8 (2 channels per drive card). 'Value depends on power supply module selected.

Drives	Ves SPiiPlus series motor drives are highly configurable and offered in numerous form factors, sizes, voltages current levels. Design your next motion system with flexibility and confidence knowing that all support a motor and encoder technology. SPiiPlus drives offer low noise and jitter, high resolution and impressive of current range. Control any SPiiPlus series motor drive with any SPiiPlus series motion controller.			ort almost any	
Product	Drive D	Data	Encoder Channels	Mounting	Functional Safety Options
UDMsa	Bus Vo	Axes: 1 Supply Input: 12-150 Vdc Iltage: Equal to Vin urrent Output Per Axis: 15/30 A	Max. 2 any combination AqB: 2 Absolute: 2 SinCos: 2	Panel	STO, SS1
UDMsm	Drive S Bus Vo	Axes: 2 or 4 Supply Input: 12-48 Vdc Iltage: Equal to Vin urrent Output Per Axis: 5/10 A	Max. 4 any combination AqB: 4 Absolute: 4 SinCos: 4	Panel	STO, SS1
UDMma	Drive S Bus Vo Max Cu	Axes: 2 or 4 Supply Input: 12-100 or 12-150Vdc Iltage: Equal to Vin urrent Output Per Axis: 15/30A @ 100Vdc, M @ 150Vdc	Max. 4 any combination Max 8 with 4 SinCos and 4 AqB/ Absolute	Panel	STO, SS1
UDMdx	Drive S Bus Vo Max Cu	Axes: 1 or 2 Supply Input: 85-265Vac or 360-440Vac Iltage: 1.414 x Vin urrent Output Per Axis: 15/30A @ 240Vac, & @ 400Vac	Max. 4 any combination	Panel	STO, SS1
MP4Udc	Drive Axes: Up to 8 Drive Supply Input: 100-240 Vac Bus Voltage*: 48 or 96 Vdc Max. Current Output Per Axis: 13.3/40 A		Max. 16 <sup>°</sup> any combination AqB: 16 <sup>°</sup> Absolute: 8 SinCos: 16 <sup>°</sup>	Rack	STO
MC4Udc	Drive Axes: Up to 8 Drive Supply Input: 85-400 Vac Bus Voltage*: 24-560 Vdc Max. Current Per Axis: 45/90 A up to 4 axes Max. Current Per Axis: 20/40 A up to 8 axes		Max. 8 any combination AqB: 8 Absolute: 4 SinCos: 8	Panel Rack	STO
NPMpm	Drive S Bus Vo	Axes: 1 or 2 Supply Input: 12-100 Vdc Iltage: Equal to Vin urrent Output Per Axis: 13.3/40 A	Max. 4 any combination AqB: 4 Absolute: 2 SinCos: 4	Panel	STO
UDMxa	Drive S Bus Vo	Axes: 1, 2 or 3 Supply Input: 85-265 Vac Iltage: Vin x 1.414 urrent Output Per Axis: 15/30 A	Max. 4 any combination AqB: 4 Absolute: 3 SinCos: 3	Panel	STO, SS1
UDMhv	Drive S Bus Vo Max. Cu	Axes: 1 or 2 upply Input: 230 Vac or 400-480 Vac Iltage: Vin x 1.414 urrent Output Per Axis: 20/60 A @ 230 Vac urrent Output Per Axis: 15/30 A @ 400-480 Vac	Max. 4 any combination AqB: 4 Absolute: 2 SinCos: 2	Panel	STO
UDMpm	Drive S Bus Vo	Axes: 1 or 2 Supply Input: 85-230 Vac Iltage: Vin x 1.414 urrent Output Per Axis: 7.5/15 A	Max. 4 any combination AqB: 4 Absolute: 2 SinCos: 2	Panel	STO
UDMmc	Drive S Bus Vo	Axes: 2 or 4 Supply Input: 12-80 Vdc Iltage: Equal to Vin urrent Output Per Axis: 20/40 A	Max. 4 any combination AqB: 4 Absolute: 4	Panel	STO

Current values are in units of Amps peak of sine. 'Value of 16 assumes 4x NPM3U drive cards in the MP4U (4 channels per drive card). For 4x UDM3U drive cards, value is 8 (2 channels per drive card). 'Value depends on power supply module selected.

Drives	Continued.						
Product	Drive Data	Encoder Channels	Mounting	Functional Safety Options			
UDMIc	Drive Axes: 2 or 4 Drive Supply Input: 12-48 Vdc Bus Voltage: Equal to Vin Max. Current Output Per Axis: 5/10 A for 2 axis Max. Current Output Per Axis: 2.5/5 A for 4 axis	Max. 4 any combination AqB: 4 Absolute: 2	Panel DIN Rail				
UDMsd	Drive Axes: 2 or 4 Drive Supply Input: 12-48 Vdc Bus Voltage: Equal to Vin Max. Current Output Per Axis: 2.5/5 A	Max. 4 any combination AqB: 4 Absolute: 2	Panel DIN Rail				
UDMpa	Drive Axes: 1 or 2 Drive Supply Input: 12-100 Vdc Bus Voltage: Equal to Vin Max. Current Output Per Axis: 13.3/40 A	Max. 2 any combination AqB: 2 Absolute: 2 SinCos: 2	Panel	STO			
UDMnt	Drive Axes: 1 or 2 Drive Supply Input: 12-80 Vdc Bus Voltage: Equal to Vin Max. Current Output Per Axis: 10/20 A	Max. 2 any combination AqB: 2 Absolute: 2 SinCos: 2	Panel				
UDMcb	Drive Axes: 1 or 2 Drive Supply Input: 12-100 Vdc Bus Voltage: Equal to Vin Max. Current Output Per Axis: 13.3/40 A	Max. 2 any combination AqB: 2 Absolute: 2 SinCos: 2	РСВ	STO			

Current values are in units of Amps peak of sine. 'Value of 16 assumes 4x NPM3U drive cards in the MP4U (4 channels per drive card). For 4x UDM3U drive cards, value is 8 (2 channels per drive card). 'Value depends on power supply module selected.

Drive Interfaces		Controllable by any SPiiPlus EtherCAT master, our two- and four-axis drive interfaces enable open or closed loop control of third-party drives via +/-10 V analog torque or pulse/direction commands.			
Product Axes of Drive Commands		Command Type	Encoder Channels	Mounting	
UDIhp UDIlt	2 or 4	+/-10V Analog (torque, 16-bit) (hp, 12-bit lt)	Max. 4 any combination AqB: 4 Absolute: 2 SinCos: 4 (hp only)	Panel DIN Rail	
PDMnt	4	Pulse/Direction (position)	None	Panel DIN Rail	
PDIcl	2 or 4	Pulse/Direction (position)	Max. 4 any combination AqB: 4 Absolute: 2	Panel DIN Rail	

I/O Modules Controllable by any SPiiPlus EtherCAT master, our digital and analog I/O modules feature a distributed cloc functionality that provides sub-millisecond synchronization to motion, achieving higher levels of through				
Product	Max. Digital Inputs/Outputs		Max. Analog Inputs/Outputs	EtherCAT Specs
IOMnt	32/32 (So	urce/PNP type)	0/0	Max. Cycle Rate: 5 kHz Distributed Clock: Yes
IOMps	IOMps-EA	0: 32/32 (Sink / NPN type) A0004: 0/0 A0400: 0/0	IOMps-ED: 0/0 IOMps-EA0004: 0/4 (16 bit) IOMps-EA0400: 4/0 (16 bit)	Max. Cycle Rate: 5 kHz Distributed Clock: Yes

#### Laser Control

#### Laser Control Interface



Working under any SPiiPlus Platform EtherCAT master controller, our Laser Control Interface (LCI) tightly synchronizes the control of a fixed beam laser with motion. Its sub-microsecond latency enables highly accurate laser micromachining, while high-pulse frequencies increase throughput. The LCI supports a variety of different operating modes, including combined modes. Synchronize your laser and motion control up to five axes.

- Position Based Triggering
- Velocity Based Power Control
- Integrated Triggering and Power Control

### SPC: Smart Processing Commander

This advanced user interface software is designed for laser processing and additive manufacturing machine builders looking for an out-of-box solution to provide complete machine control including motion axes, lasers, galvo scanners, cameras and other automation components. SPC supports 2D and 3D processing, flexible CAD-to-Motion import and design, and is easily customizable using C# plugins. Use SPC to control XLSCAN (see page 19).



- Control Motion Stage and Galvo Scanner from a single interface
- Comprehensive environment for manual and automated machine control







Connect. Command. Control.



# **ECM Series**

- All-in-one motion controllers with integrated drives
- For cost- and space-sensitive OEM machines up to 4 axes







**INTEGRATION** Minimize design effort with all-in-one industrially packaged solution

Economical Control Modules: All-in-One Controller and Drives						
Model	Controller & Drive Axes	Drive Supply Input	Max Current Output Per Axis	Dimensions (mm)		
ECMsa	1	12-150 Vdc or 12-100 Vdc	15/30 A at 100 Vdc, 10/20 A at 150 Vdc	128 x 139 x 55		
ECMsm	2, 4	12-48 Vdc	5/10 A	168 x 158 x 48		
ECMma	2, 4	12-150 Vdc or 12-100 Vdc	15/30 A at 100 Vdc, 10/20 A at 150 Vdc	246 x 177 x 55		
ECMdx	1, 2	100-240 Vac or 400 (+/-10%) Vac	15/30 A at 240 Vac, 10/20 A at 400 Vac	275 x 250 x 96		



# **IDM Series**

- DS402 Ether CATT drives for high-precision motion stages
- For OEM machines with demanding motion requirements





 FLEXIBILITY
Control various motion stage technologies



**PERFORMANCE** Achieve a competitive advantage with higher throughput and accuracy



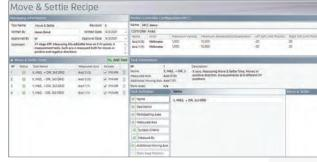
Intelligent Drive Modules: High Performance DS402 EtherCAT Drives						
Model	Drive Axes	Drive Supply Input	Max Current Output Per Axis	Dimensions (mm)		
IDMsa	1	12-150 Vdc or 12-100 Vdc	15/30 A at 100 Vdc, 10/20 A at 150 Vdc	128 x 139 x 55		
IDMsm	2, 4	12-48 Vdc	5/10 A	168 x 158 x 48		
IDMma	2, 4	12-150 Vdc or 12-100 Vdc	15/30 A at 100 Vdc, 10/20 A at 150 Vdc	246 x 177 x 55		
IDMdx	1, 2	100-240 Vac or 400 (+/-10%) Vac	15/30 A at 240 Vac, 10/20 A at 400 Vac	275 x 250 x 96		

# **Smarter Motion Tools:** SMT

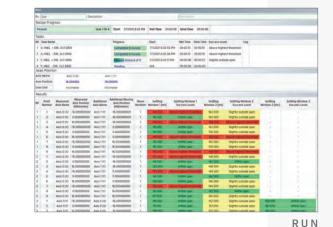


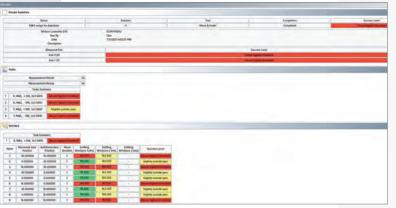
**Smarter Motion Tools** is a windows-based program that simplifies the process of defining motion performance specification requirements, automating and executing repeatable measurements, and analyzing the measured performance of motion systems managed by any ACS motion controller. SMT software is offered in three different operating versions. Each operating version is supported by the same download package.

- Streamline motion stage performance measurement, verification and analysis
- Eliminate the need to develop and maintain custom motion stage performance analysis software
- Simply create complex measurement, testing and analysis processes — no programming required
- Define and execute one common Acceptance Test Procedure to use during all life phases from development to field maintenance









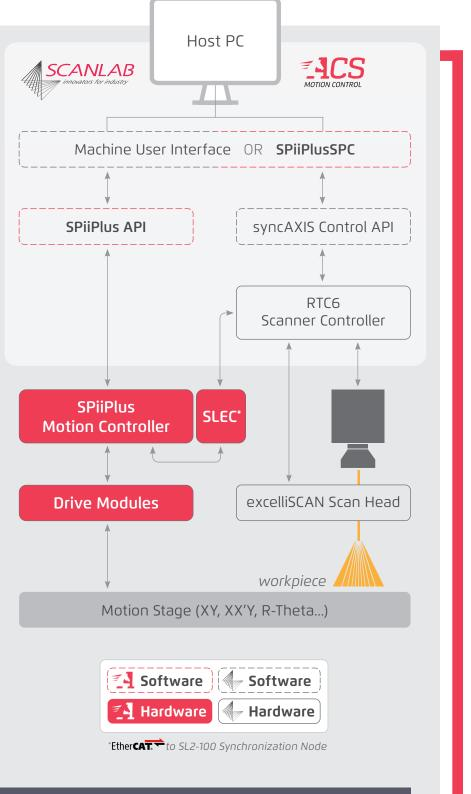
Design Measure Verify

RESULTS

# XL Scan: Extra Large Field Laser Scanning

Using galvo scanners and motion stages to laser-process large workpieces involves a step-and-scan approach that can limit throughput and is prone to stitching errors. To address these issues, we jointly developed **XL** *SCAN*, which synchronizes the control of galvo scanners and motion stages and provides laser processing OEMs with the most precise large-format processing solution on the market.





# Think Big. Scan Large.

International Headquarters ACS Motion Control Ltd.

5 HaTnufa Street Yokneam Illit 2066717 Israel

sales@acsmotioncontrol.com support@acsmotioncontrol.com

ACS Motion Control North America sales-usa@acsmotioncontrol.com

ACS Motion Control Europe sales-eu@acsmotioncontrol.com ACS Motion Control Korea sales@prestosolution.co.kr ACS Motion Control China sales-china@acsmotioncontrol.com





